

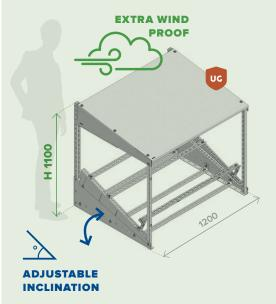
Trayco's solar shelter kits: assemble your **PV** inverters at lightning speed!

The angled shelter (RSA-1200-UG) is one of Trayco's latest innovations that takes your solar project to the next level. It has the same high-quality basic features as the standard shelter, but is unique in its design. Its compact, low-profile construction with adjustable inclination ensures that this shelter undergoes minimal wind load and requires no ballast* to ensure installation stability and safety.

BALLAST STUDY FOR WIND ZONES IN BELGIUM AND THE NETHERLANDS*

= No ballast is required





Dim: H 1100 x W 1200 x L 956 mm

THE MANY ADVANTAGES OF THE ANGLED SHELTER

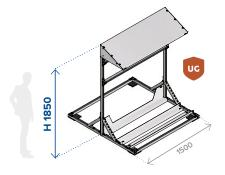
- ✓ Compact
- ✓ Minimal wind load
- ✓ No ballast required *
- ✓ Adjustable inclination
- ✓ Roof for protection of the inverter

✓ Low-profile construction

✓ Pre-assembled kit Cable fixing rail

⊨		wind zor	nes The Net	herlands	wir	nd zones Be	lgium
5 LD		I	II	III	А	В	С
Η	5 m						
0 Z	10 m						
LDI	15 m						
BUI	20 m						

ROOF SHELTER | RS-1500-UG

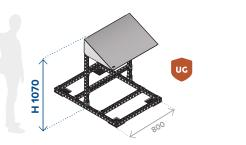


MINI SHELTER | RS-0800-UG

Dim: H 1850 x W 1500 x L 1540 mm

⊨		wind zor	nes The Netl	nerlands	wind	l zones Belg	jium
5	ШП	I	II	III	А	В	С
Ш	5 m				10		
ŋNG	10 m	60	10		60	30	
LDI	15 m		40	10	100	70	10
BUI	20 m		80	10		100	30

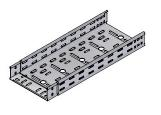
wine	d zones Belg	gium
А	В	С
10		
60	30	
100	70	10
	100	30
Dim	n: H 1070 x W	800 x L 1100



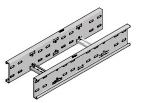
НТ		wind zor	nes The Net	herlands	wind	l zones Belg	jium
Q	# #	I	II	III	А	В	С
Ψ	5 m				10		
DNG	10 m	30	10		20	10	
P	15 m		25		40	30	10
BUI	20 m		40	10	50	40	20

* For more information, please consult the technical specifications. The graphs shown are always in the case of single load and based on the use of a medium inverter of 45 kg.

Trayco® product range










CL • CABLE LADDERS

MS • MOUNTING SYSTEMS





FS • FLOOR SYSTEMS

FR • FIRE RESISTANT

Coatings PG PRE GALVANIZED UC ULTRA GALVA DU DUPLEX







CT • CABLE TRAYS

MT • MESH TRAYS





WM • WIRE MOUNTING





EG ELECTRO GALVANIZED DG HOT DIP CO POLYESTER COATING SS STAINLESS STEEL

www.trayco.eu



Superfast and flexible solutions for all your solar projects



ENGLISH



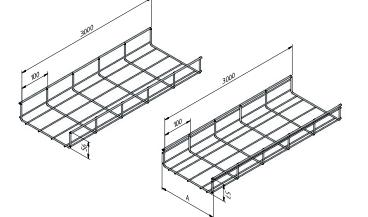
Superfast and flexible solutions for all your solar projects

Trayco® offers a wide range of support systems and accessories for fast and flexible mounting of solar installations.

Thanks to their high-quality finishing (in UG, DG and CO) these systems can be installed both indoors and in more aggressive outdoor surroundings (e.g. saline). As an installer you significantly save installation time whilst using the clip-on accessories. We also know that every project is different. That is why our extensive collection of coupling pieces and profiles offers the flexibility your project deserves.

MT • MESH TRAYS AND CLIP-ON ACCESSORIES

	Mesh tray light, H60	Mesh tray, H60
Width	MTL60	MT60
50	MTL60-050-3UG 16978	-
100	MTL60-100-3UG 16979	-
150	MTL60-150-3UG 17118	-
200	MTL60-200-3UG 16980	-
300	MTL60-300-3UG 16981	-
400	MTL60-400-3UG 20339	-
500	-	MT60-500-3UG 20340
600	-	MT60-600-3UG 20341



Mesh tray joint clippable

MT60-JCL-UG | 17459

MT60-JCL



MT-DCL-EG 16597

MT-DCL

Fixation clips divider



Rooftop fixation block



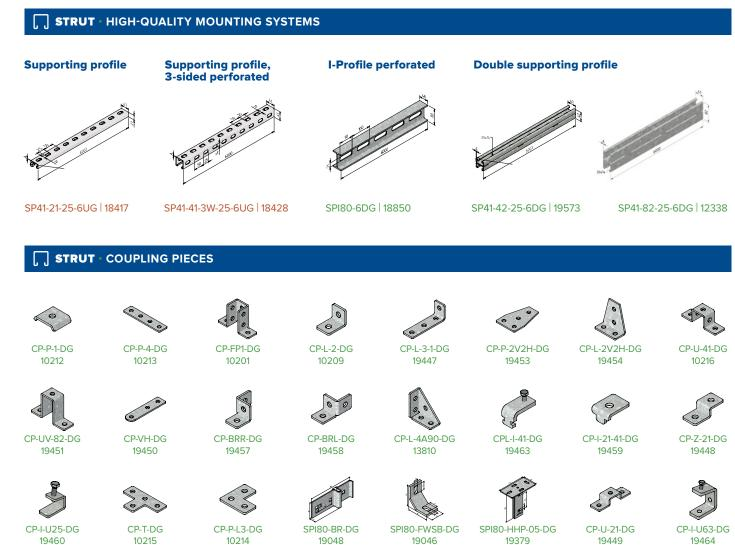
Durable rubber mounting block

Barrier against plasticizer migratior

THE CUBE THE BLOCK BLOCK-230-100-65-M8-RU 20343 CUBE-SQ-110-PE | 17186



Assemble your custom support with the Trayco[®] profiles and coupling pieces.





SPI80-HP-05-DG 19370







SPI80-HP-10-DG

19375

19048



10214



SPI80-J-DG



VARIOUS APPLICATIONS

Whether it is on the building site, on a wall full of inverters or on a field of solar panels: thanks to Trayco's flexible products you build a tailor-made support structure for your solar project. Contact us for professional advice!





One support,

CURIOUS ABOUT THE INSTALLATION OPTIONS? WATCH THE INSTRUCTION VIDEO

maximum flexibility

With THE • CUBE you install cable support systems quickly and safely on flat roofs.

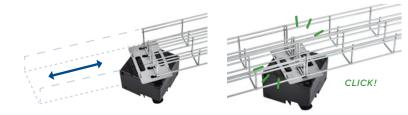
Thanks to its weight (1 kg), you do not need to fix the roof support on the surface. Mesh trays will be installed in no time, without accessories. Or opt for the clip-on fixation plate upon which two trajectories can be mounted simultaneously. Time-saving guaranteed.



Mounting with a single twist. No bolts 1 or nuts required.



3 Mounting with **fixation plate** MT-FB-UG.



Coupling of various mesh trays by means of **clip-on fixation plate**. 2 Coupling or various meeting CUBE-FP-MTL60-050-UG.





